

## **Distributed Generation**

# **Stakeholder Workshop**

November 2016



### Housekeeping

- Building Evacuation
- Facilities
- #DGWPD on the @wpduk twitter handle
- Two minutes silence



# Agenda

Welcome & overview	09:45 - 10:00
Connecting DG, future challenges - NGET presentation	10:00 - 10:15
Connecting DG, future challenges - WPD presentation	10:15 - 10:30
Introduction to Westbourne as facilitators	10:30 - 10:35
Workshop discussion 1	10:35 - 10:45
Coffee Break	10:45 - 11:10
Transition to DSO - WPD presentation	11:10 - 11:25
Connecting DG - A developer view	11:25 - 11:40
Workshop discussion 2	11:40 - 12:30
Lunch	12:30 - 13:15
Feedback from workshop and panel session	13:15 - 14:00
Close	



#### nationalgrid

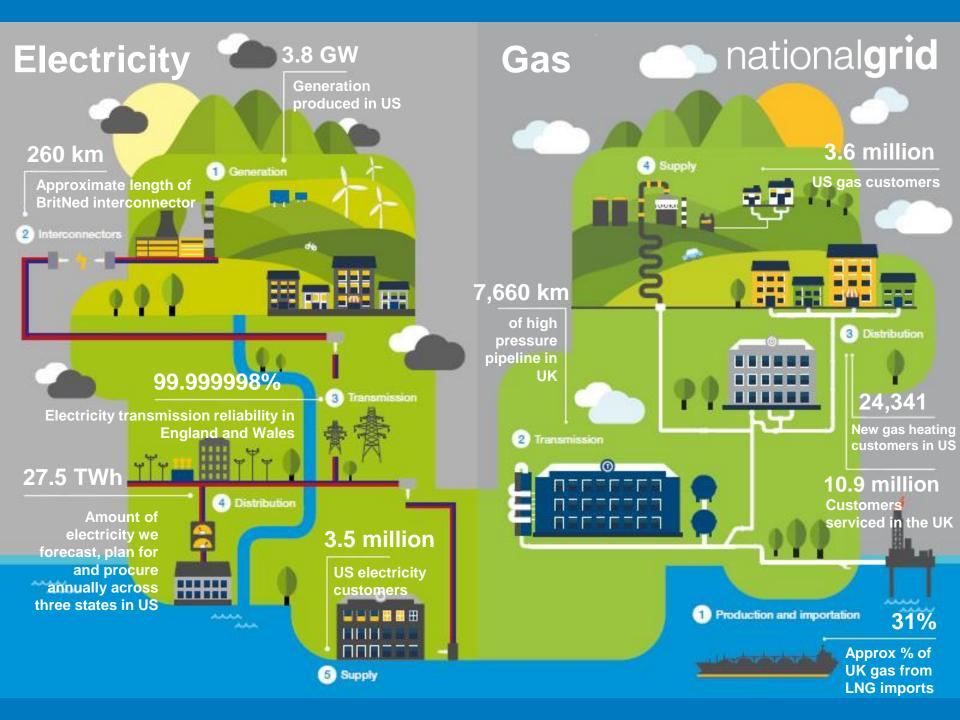
# System Operation experiences and innovation

Phil Sheppard Director of SO Operations National Grid

# nationalgrid

# Agenda

- About National Grid
- Changing generation background
- Challenges in System Operation
- Creating the future network
- Summary



# nationalgrid **Current energy mix** Q3 2012 2015 Other Coal Renewables Nuclear Gas

23GW of distributed generation – increase circa 8GW in 2015 mainly solar in the south of England

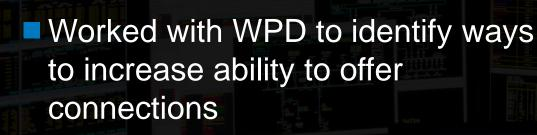
# **Challenges and approach**

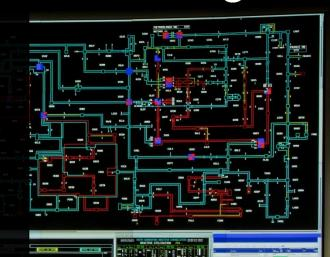
## Challenges

Normal approach, no further connections after April 2015

- High voltages >420kV
- No mechanism to control transmission flows in an emergency

## Approach





nationalgrid



# nationalgrid

# **Solutions**

#### **Technical**

- Reduce target volts at
   GSPs released 20 30MVA at multiple sites
- Interruptible contracts allows for disconnection under system stress conditions
- New generation variable target volts +/-0.95pf

#### **Commercial**

- Bulk Statement of Works –
   1GW in a single application
- Greater visibility and management of distributed generation queue
- Headroom and materiality limits provided to DNOs, allows DNOs to manage their customers more effectively

## **Next steps**

System Operability Framework published 30 November ENA – Transmission, Distribution Interface working group Completion of Statement of Works trail - roll out best practice across GB Continued collaborative and supportive working with DNOs

and developers to find solutions



## Summary

- Changing energy mix is now
- Through collaboration GWs of additional projects have connected
- System Operability Framework highlights issues and solutions
- Cross industry ENA working group to identify long term solutions

### nationalgrid



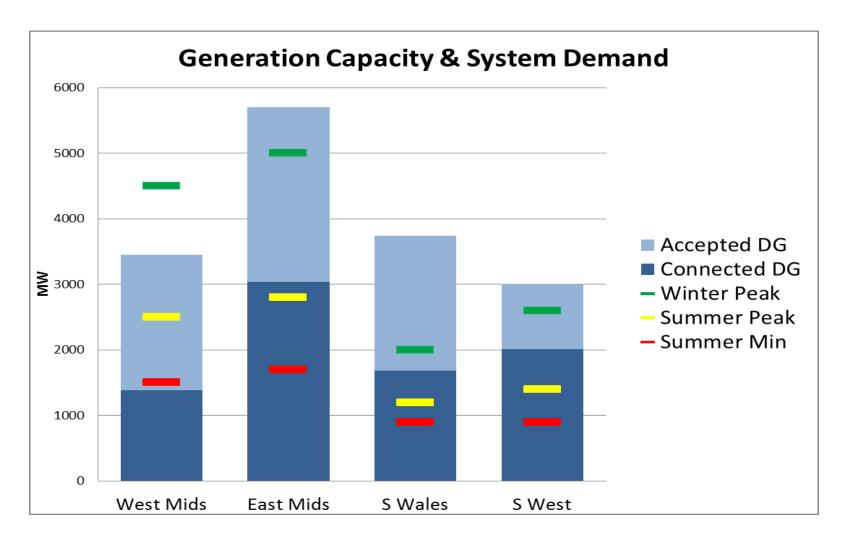
Serving the Midlands, South West and Wales

# **Connecting DG – the challenge**

## Friday 11<sup>th</sup> November 2016 Graham Halladay Network Services Manager South West



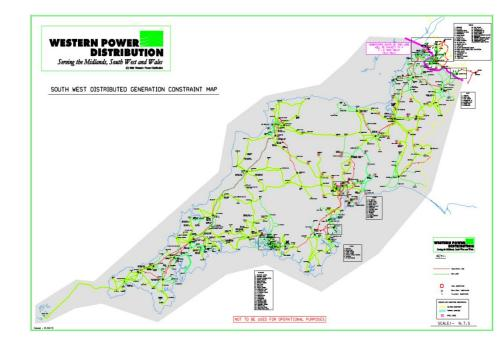
#### Volumes of DG on WPD network





#### Challenges

- Network constraints
- Long connection times/high costs
- Capacity queues
- New issues affecting network planning and operation
- Consequential impact on the National Grid





#### **Response to challenges**

- WPD publish an annual connections improvement plan as part of Ofgem's ICE incentive for all customers
- The following areas have been identified as important for DG
  - Consistency of process and communication across WPD
  - Service provided post-acceptance of a connection offer
  - Statement of Works
  - DG Forecasting scenarios for DG volumes and potential network investment
  - Queue and capacity management
  - Competition in Connection Code of Practice
  - Constraint information
  - Working with National Grid
  - Provision of mapping information



#### **Response to challenges**

- Whilst the ICE plan covers a range of actions for all customers, based on feedback from last year's workshop we are focusing on the following key areas to improve the DG connections process:
  - Improvements in the Statement of Works process and communication
  - Addressing queue and capacity management
  - Constraint Information working with connected generators to provide better visibility of network constraints and outages
  - Working with National Grid



#### **Focus on Statement of Works**

 We have trialled a new "Appendix G" approach across South West, South Wales and parts of the Midlands where customers are allocated into four groups

Part 1	Connected. Only pre-existing constraints apply
Part 2	Customers with future connection dates allowed to connect subject to site specific requirements
Part 3	Customers with future connection dates allowed to connect subject to interim restrictions on availability
Part 4	Customers with future connection dates may only connect on completion of transmission works

- Process repeated monthly with customers included at a maximum six week interval
- Information available on our website by GSP indicating outcome
- 17 /materiality headroom



#### Focus on queue and capacity management

#### **Capacity Recovery**

 Capacity recovery - 88 HV and 25 EHV connected DG customers contacted who had not utilised more than 75% of their maximum export capacity in a continuous 12 month period since January 2014. 4.8 MVA recovered to date

#### **Milestones**

- Applied milestones in connection offers to free up capacity (obtain planning, commence works, complete works)
- Actively reviewing milestones in existing offers 2GW of recovered capacity subsequently re-offered
- We will revise the milestones to largely align with outcome of national work initiated by ENA



#### **Focus on constraint information**

- We have established generator owner group to establish requirements for provision of information on outages and constraints for DG
- We will provide improved outage forecasts for new connections and regular updates for connected customers
- Actions proposed;
  - Extend weekly outage notification from trial to Business as Usual
  - Publish regular outage/constraint information on WPD website for registered customers
  - Publish post-outage details



#### **Working with National Grid**

In response to the rapidly emerging need for distribution and transmission networks to work together;

- We have implemented a monthly exchange of information with NGET on connected DG and those accepting offers for connection for NGET approval or conditions to be imposed (e.g. operation at particular power factor, inclusion in tripping arrangements or active network management scheme, delay whilst transmission work completed)
- National Group established including NGET to improve the processes at the T/D interface so that issues are considered on a whole system basis
- WPD Future Energy Scenarios project and development of DSOF (Distribution System Operating Framework)



### Summary

- Based on feedback from this workshop last year we are focussing on improvements to
  - Statement of Works
  - Queue and capacity management
  - Constraint information
  - Working with National Grid
- We want your views on whether we have correctly captured the feedback in this area, your views on how we monitor our progress and whether there are any additional steps that we could take to improve service further
- We commit to translating your feedback into positive action and keeping you up to date with our progress



## **COFFEE BREAK**





Serving the Midlands, South West and Wales

# WPD transition to DSO

Friday 11<sup>th</sup> November 2016 Nigel Turvey Network Strategy and Innovation Manager

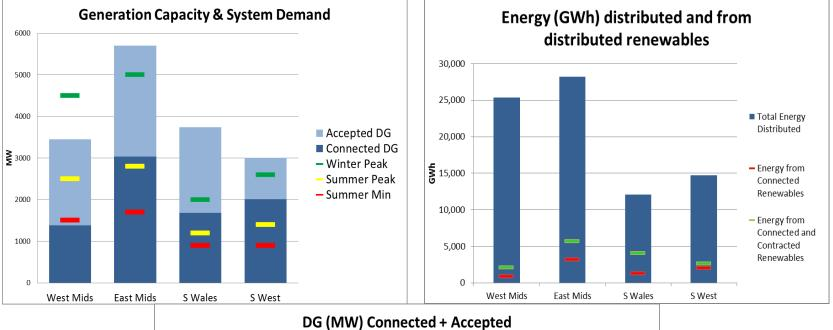


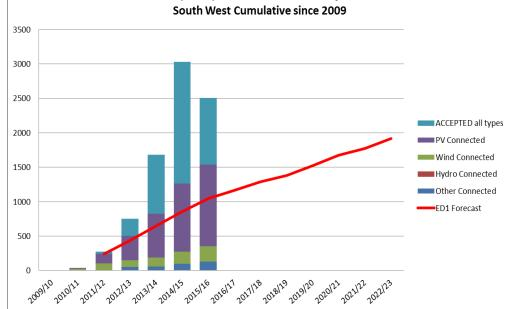
#### Agenda

- Drivers of need to change
- Emerging whole system issues
- What functions could a DSO perform?
- Where is WPD in this transition?



### **Growth in and Current DG and Demand data**







#### **Drivers of need to change**

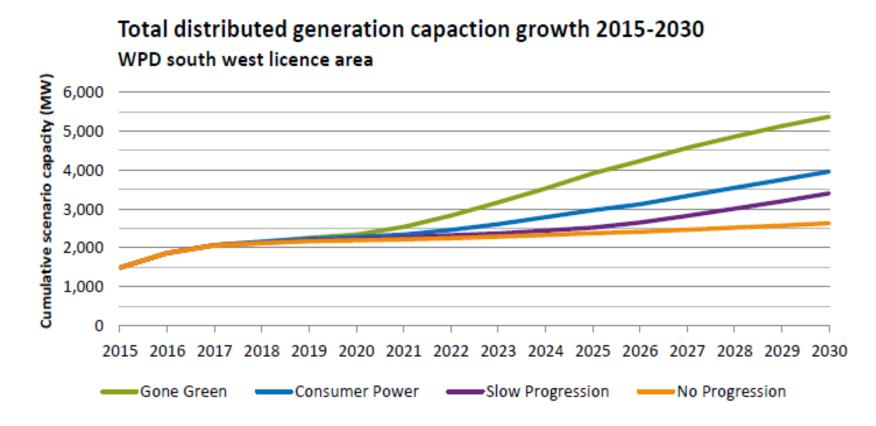
- Support mechanisms for renewables have resulted in a significant growth in distributed generation connections
- Reinforcement in anticipation of need for network capacity strongly discouraged by regulatory mechanism due to risk of stranded assets
- Low load factors for many renewables would result in uneconomic networks for passive operation
- Both D and T networks either have or are reaching thermal and voltage limits in many areas
- Both load shape and demand/generation growth and timing uncertain due to:
  - EVs speed of adoption?, use of rapid charging? and pattern of charging?
  - Growth in behind the meter generation
  - Storage currently uneconomic for most applications but price dropping rapidly
- 26 Renewables further cost reductions expected making projects viable without subsidy

#### Long term scenarios

- Given this uncertainty, to try and assess the 'envelope' of potential net flows on the network we are looking at long term scenarios
- We have forecast potential changes in demand and DG for the South West using 4 economic scenarios
- The purpose of these is to;
  - Understand the thermal, voltage and fault level limits of the network
  - Provide information to potential connectees on the likely issues when considering connections
  - Identify and form case for any low/no regret investments that can be made
- First version and results of network studies published
- Now working with TSO to identify impact on transmission network and likely conditions for connections or reinforcement work that would result



#### **Example output from long term scenarios**





#### Other issues to address

- In addition to the thermal and voltage issues on the distribution network there are also issues at the transmission level from:
  - changes in reactive power absorption
  - reverse power capability at interface substations between T and D
  - T system boundary limit being reached and
  - concern that voltage stability limit being reached in the South West
- Increased whole system issues emerging including voltage control, frequency containment, reverse power management, changes in fault levels
- We are working with the SO on the options for planning and operation of the combined T and D networks in the South West using long term scenarios
- Methodology needed to determine when constraint is the right overall economic solution or where reinforcement of the network is justified



#### What could a DSO do?

- Whatever form it takes, it will require more data, increased network visibility, greater control functionality and the ability to better forecast energy volumes
- New role is likely to include:
  - managing, contracting and dispatching power and energy flows
  - brokering ancillary services
  - Network balancing (local power and demand balancing)
- Relationship with the TSO:
  - coordinate operations
  - provide services
- A platform will be needed for energy suppliers, communities and other market participants to have visibility of network congestion in order to facilitate optimal DG and DSR solutions
- Active involvement in reconfiguration of the system will also be needed



#### Where are we on this transition?

- Introduction of Active Network Management seen as a first step towards DSO by 2021

  – this is increasingly being integrated with TSO to help manage constraints on the transmission network
- Projects ongoing to develop readiness for DSO are in the areas of:
  - Data integrity
  - Market integration
  - IT systems
  - Customer propositions
  - Equipment



#### WPD DSO focus areas

Five areas of focus:

Data Integrity	Market Integration	IT Systems	Customer Propositions	Equipment
Alignment of Data – CIM	WPD regional energy scenarios	Power System Modelling	DSR products by customer segment	Telecommunications readiness
Time Series Data – MWh not MW	WPD Operability Framework	Energy Management and Settlement	DSM tariff structure	Transducers and measurement
Connectivity	DSR Shared Service	Time Series Data Stores	Alternative Connections	Settlement and metering data
	Visibility Platform	LV Connectivity / GIS	Managed Connections	Managed Connection Interface
	Charging Methodology	Settlement and Billing		Active Network Management



#### Some longer term issues

- Outstanding question of whether our role as a DSO is management of system constraints (including where economic transmission constraints) or whether there is a longer term role of energy balancing
- Currently the TSO contracts with distribution connected demand and generation for services without notification to distributor – is this sustainable within an ANM zone or under a DSO model?
- Peer-to-peer trading currently often results in development of private networks. Process and commercial arrangements need to be developed to enable this across distribution networks



### Summary

- The speed and uncertainty in the growth in DG has made the traditional approach to connections impractical
- A range of technical and commercial development has been needed to allow connections to continue
- Historically, connections on the distribution network rarely impacted the transmission system – that impact is now frequent
- Significant increase in both frequency and detail of data exchange between DNO and TSO has resulted
- Institutional framework developing to determine whole system solutions
- Evolution to DSO has started but final destination currently unclear





**Dr Graham Pannell** Renewable Energy Systems



Vice-Chair, ENA DG-DNO Steering Group

#### **Distributed Generator Customer Experience**

and notes from the Steering Group



#### Agenda



- 1. Policy / Steering Group / Why "QMEC" is a good thing
- 2. DNO service 2015/16 in practice Designer is a customer-facing role
- 3. Key Connections Challenges to DNOs
  - 1. Constraint Information
  - 2. Transmission / Distribution Interface
  - 3. Capacity Hoarding
- 4. Help Required from Regulator / Govt.
  - 1. Under-used capacity
  - 2. A&D Fees (still!)



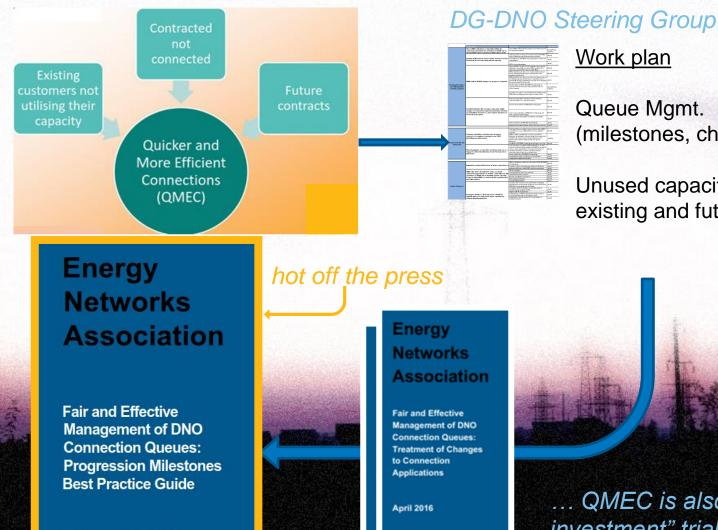
#### Steering Group & Why "QMEC" is a good thing



Making a positive difference for energy consumers

3 November 2016

https://www.ofgem.gov.uk/publications-and-updates/quicker-and-more-efficient-connections-next-steps-0



#### Queue Mgmt. (milestones, changes)

Work plan

Unused capacity existing and future

... QMEC is also: "strategic investment" trials

#### **DNO Service - the reality**



- "ICE" has seen some practical benefits, and some attitude benefits
- Cultural challenge across the board
   A Designer is a customer-facing role

Confusion communicating transmission interaction. Piecemeal design review. Still some issues with outdated & unevolved T&Cs.

Pragmatic delivery 📩 Land rights processes & guidance Incentive on Connections Engagement

#### **Owners Forum**

Land rights improvements Aiming for timely design info Aiming for accessible outage info

Few 'SMART' actions Capacity Register – Updated? Heat Map poor.

Complete: WPD issued a new policy document (SD1F) in Sep'15 providing the process and timescales for requesting this information from WPD within five working days where the information is available on the WPD systems, or up to six weeks where monitoring equipment needs to be fitted on site to collect data.

On target



Ensure protection settings, fault current and 6.3 background harmonics data available within a target

date for DG connection schemes.

New action - CCSG June 2015

## Ongoing Challenges to DNOs



key ongoing DNO connections challenges for 2016/17+

non-exhaustive(!)

#### Challenge #1 - Constraint Information

res

Information to inform likely constraint / curtailment

outages/constraints have increased & typically unrecorded. some constraint may reflect optimal system operation, but... Difficult to get useful info from DNO. SIGNAL

BOTH "flexible" AND "traditional" offers.

- DNO has unlimited rights for generic "abnormal network conditions"
- <u>No reinforcement signal</u> for DNOs to resolve already-constrained areas

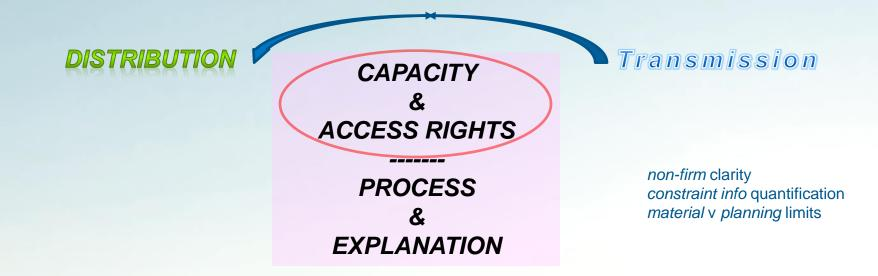
consider perceptions of investors. bankability is important



#### Challenge #2 - T/D Interface (MORE! BETTER!)



Distribution customers still held in the dark for too long

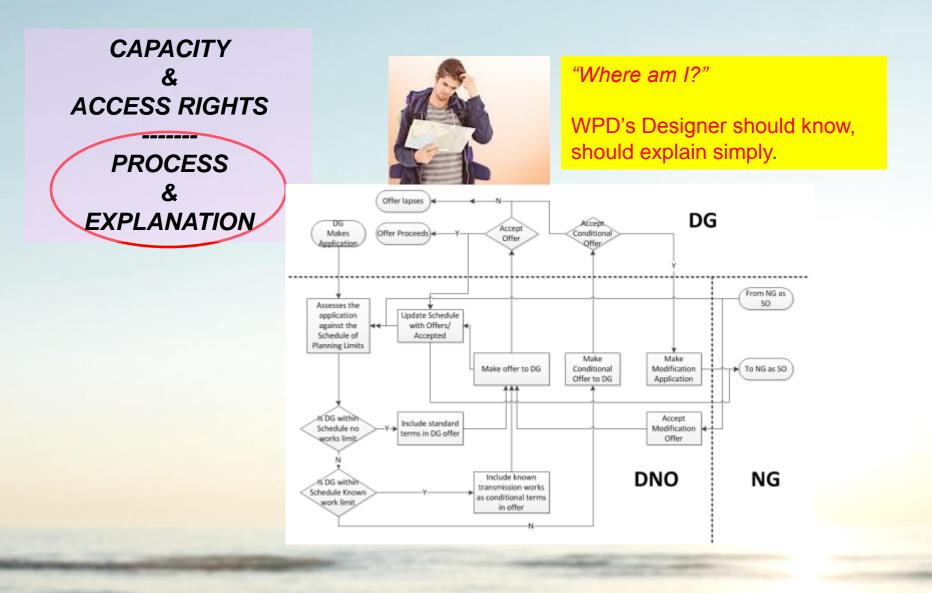


## SoW Trial: a good start, but not enough.

Better info up-front Better manage 'last-straw'

#### Challenge #2 - T/D Interface (MORE! BETTER!)





#### Challenge #3 - capacity farming / squatting



**Capacity Farmers** 

= increased overall cost of electricity



## Help required



Help Required! Key Connections Challenges for Regulator & Policy Makers

and the second

#### Help required #1 - Unused Capacity

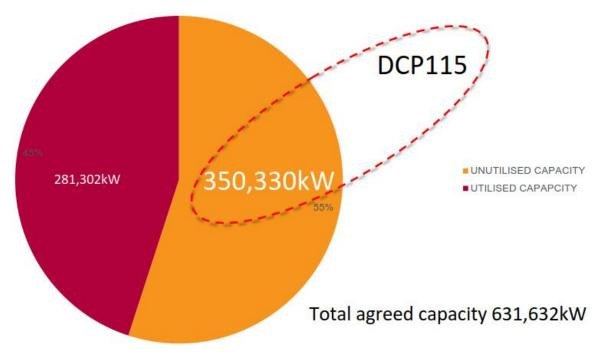


Modification proposal:	Distribution Connection and Use of System Agreement (DCUSA) DCP114 – National Terms of Connection Amendments – Capacity Management (over-utilisation) and DCP115 – National Terms of Connection Amendments – Capacity Management (under-utilisation)		
Decision:	The Authority <sup>1</sup> directs that these modifications <sup>2</sup> be made <sup>3</sup>		
Target audience:	DCUSA Panel, Parties to the DCUSA and other interested parties		
Date of publication:	22 July 2015	Implementation date:	next DCUSA release at least three months after date of Authority approval

DCP115 = very limited. customers non-reply, or just "non".

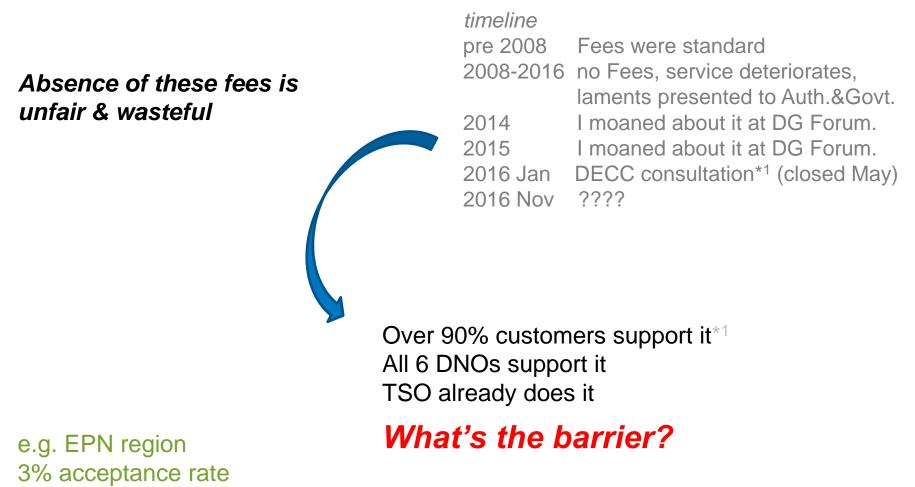
#### example – UKPN – how much could you get back that's not ever used?

Analysis of generators connected not utilised >75%\* agreed capacity in 2015



#### Help required #2 - **A&D Fees**





...pays for all 100% design work

#### Help required

from <u>2014</u>

## res

res

#### A note to Ofgem and to DECC

#### Reinforcement signal

All DNOs (soon) offer flex connections, but DG takes <u>100%</u>risk; where reinforcement is {coordinated economic efficient<sup>em</sup>}, where is the signal to DNOs to build? ....and £200k/MW cap is questionable

Your collective failure to deal with A&D Fees DNOs have presented evidence. We are suffering poor service, real projects get stuck, present framework encourages manipulation.

Capacity Hoarding - black market. Queue Mgmt/ Capacity Register.. DNOs must enforce milestones for progression, & fairly redistribute relinquished capacity. A challenge... total existing 'capacity' unused?



Help Required! Key *Connections* Challenges for Regulator & Policy Makers

#### DNO Challenges #...506...



not time to elaborate today, but...

• **DSO** – please define services, consider min length

and the second

- **DUoS is completely opaque** to customers
- Behind meter policy?



#### Agenda



- 1. Policy / Steering Group / Why "QMEC" is a good thing
- 2. DNO service 2015/16 in practice Designer is a customer-facing role
- 3. Key Connections Challenges to DNOs
  - 1. Constraint Information
  - 2. Transmission / Distribution Interface
  - 3. Capacity Hoarding
- 4. Help Required from Regulator / Govt.
  - 1. Under-used capacity
  - 2. A&D Fees (still!) ...& UoS charging



**Dr Graham Pannell** Renewable Energy Systems Vice-Chair, ENA DG-DNO Steering Group

# Information for Stakeholders Thank you for attending

- Slides and feedback will be posted on the website <u>www.westernpower.co.uk</u>
- Generator Owner Forum

www.westernpower.co.uk/Connections/Generation/Distribution-Generationowner-operator-forum.aspx

ICE plan

https://www.westernpower.co.uk/About-us/Stakeholderinformation/Connection-Customer-Engagement.aspx

Statement of Works

https://www.westernpower.co.uk/Connections/Generation/Statement-of-Works/Relevant-Embedded-Generation-Lists.aspx

- Upcoming Events
  - East Midlands Scenario event December 7<sup>th</sup>
  - $_{\overline{50}}$  Annual workshops January 2017

